

### **CAMBO Wide DS**

### **Technical Camera**

TRADTIONAL TECHNOLOGY FOR ADVANCED DIGITAL CAPTURE

















"My transition from 4x5 film to
Phase One digital has made
a phenomenal difference in
my business. It has raised my
profile to a higher level within the
Design/Build community."

~ JOHN W. DAVIS DALLAS, TX, USA

### John W. Davis, Phase one Photographer

Architecture and architectural photography has been my passion for over 20 years! The Phase One and Cambo combination, for what I do, is the easy choice. I shoot about 80% of my work with available light. I'm a purist. I strive to make a space look like it would if you were standing there versus something artificially lit up like a movie set.


In the large image of the law office reception area, the high contrast color lighting created a difficult shot. Analyzing the histogram as well as the composition from the LCD preview allowed me to create and capture the perfect exposure. The final image is pretty much as I shot it with virtually no retouching. One of the most powerful tools of the digital photographer today is confidence in the Phase One back and Capture One software.



DVDesign Group

All images are copyright John W. Davis.















"I like to push everything to it's limit, so when I'm shooting I always need more options and choices. My Phase One P back, Capture One Pro and Cambo solution gives me freedom."

~ COLIN PAGE VICTORIA, AUSTRALIA

#### Colin Page, PHASE ONE PHOTOGRAPHER


I'm a fan of great architecture. Shooting architecture presents the photographer with an exciting range of technical challenges and aesthetic choices, all mixed with the one thing we really can't control, the weather. I love it. When I'm on location I want to be free to enjoy the light as it changes, shoot untethered and have no concerns about the post production.

In the past when I shot film I would go to shoot architecture with a 5x4, a 6x17, and a Hasselblad SWC. Now I can get all these formats with a couple of lenses, one camera and one Phase One back. All of my equipment fits in a single bag and I don't have to compromise my quality.

Achieving good results with wide angle lenses is easy with the new architectural cameras.

All images are copyright Colin Page. Colin Page Photography colinpage.com











"Architectural photography is like solving riddles –
I try different variations and suddenly light and shape are right and the riddle is solved."

~ TORBEN ESKEROD COPENHAGEN, DENMARK

#### Torben Eskerod, Phase ONE PHOTOGRAPHER

The focal point of my photography is fascination and sensitivity to the influence light has in the architectonic space. That being said I am just as interested in the darkness in the architectonic space as I am in the light. My P 45+ has given me better opportunities in terms of dynamic range. During the shoot this gives me more freedom to focus on being creative and finding new angles to photograph from. In my opinion the light is the most important thing to an architectural photographer. I never use any kind of artificial lights or light set up for that matter. My basic belief is that the architect has spent a lot of time and energy on the architectural space but also the light in it. It is just as important to me to reflect the light and the architectural space to be true to the architect's intentions.

All images are copyright Torben Eskerod.

plgallery.dk





PRODUCT INFORMATION
October 2007

Wide Angle Bundle Solution

### **CAMBO Wide DS**

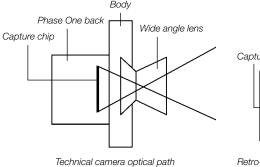
### **Technical Camera**

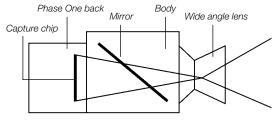
TRADTIONAL TECHNOLOGY FOR ADVANCED DIGITAL CAPTURE

#### The advantage of technical cameras and Phase One backs

The use of the technical camera is growing in popularity. Images taken with a technical camera can have a different look and feel compared to DSLR or medium format capture. The look is achieved through unique focal lengths, use of rise/drop and shift movements available since photography began, and a different optical point of view.

For many photographers, quality cannot be compromised. A technical camera provides significantly more optical quality especially when combined with a Phase One back and Capture One. The optical path is straight and simple with no mirror systems to worry about. This removes the need of retro-focus design wide-angle lenses that compromise image quality with DSLRs and Medium format. Both Rodenstock and Schneider have produced technical camera lenses that are tuned to the capture area and quality requirements for digital. A technical camera solution offers the sharpest possible results.





CAMBO

Retro-focus DSLR and medium format optical path

Part N°: 90070302







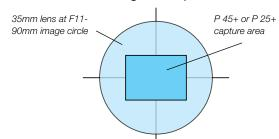
© Nick Wilcox-Brown

35mm HC Hasselblad lens

35mm Schneider 35XL with center gray filter

Contrast, sharpness, overall detail, shadow information and the amount of enlargement the image will handle is superior with the technical camera capture. The retro-focus design optics must compromise quality to accommodate mirror systems.

#### Lens coverage vs. capture area



The shift, rise functions allow the photographer to take advantage of the extra image circle that technical lenses offer. In the example, the 35mm lens offers a 90mm image circle at f-11. The image sensor can move anywhere in the image circle area.

Using vertical shift on a building corrects for keystone effect. If the building is in a downtown area, no additional retouching time is required to put in the surrounding buildings. Squaring up buildings in post-production can still look off because lines are not parallel due to the curvature of wide angle lenses.

#### Controlling foreground and correcting keystone effect






O Nick Wilcox-Brov

These two images are a terrific example of how the optical perspective changes. Both images were taken at about the same time. The image on the left has a lot of shadow from a tree line. The image on the right has lots more grass showing. Using a shorter focal length wide angle lens with a technical camera affords better control of foreground and background. The final result from the technical camera looks more natural.

10

### CAMBO

#### Cambo Wide DS - The Camera











Hasselblad V mount

sselhlad H mount

Contax mount Mamiya 645 mount

Precision engineered and fitted at the factory, all Cambo Wide DS bodies are matched to a specific Phase One digital back mount. The choices are Hasselblad V, Hasselblad H, Contax or Mamiya 645. Bodies include precision markings, bubble levels and a solid grip with release. All movements are gear driven for precision control. Lens release is both quick and solid adding to the confident feel of the Cambo Wide DS.

#### Cambo Wide DS - Movements



DS in the Cambo name stand for double shift. The rise and drop is on the front lens plane and the lateral shift is on the back of the body controlled with precise geared movement. The lateral shift moves the back and not the lens. This feature is really important for a two image panoramic stitch. The panorama is optically correct by not moving the lens.

Part N°: 90070302 11 Part N°: 90070302

**CAMBO** 

#### Premium Lens options

Cambo precision factory testing and lens mounting ensures the most accurate and sharp results possible. All lenses are supplied as a complete kit including lensplate, lens and helical focusing mount. These premium lens options have been selected for their superior sharpness and performance.

#### Available in the Phase One bundle



Schneider 5,6/24XL Apo-Digitar lens with copal 0 shutter, lensplate and helical focusing mount. Image circle of lens at f/11: 60mm



Schneider 5,6/35 XL Apo-Digitar lens with copal 0 shutter. lensplate and helical focusing mount. Image circle of lens at f/11: 90mm

#### Available from Phase One



Centerfilter II d for Schneider Digitar 5,6/24 XL (m52 x 0,75) Correction: 2 f/stops



Centerfilter II f for Schneider Digitar 5,6/35 XL (m52 x 0,75) Correction: 2 f/stops

35mm (m52 x 0,75) Correction: 2 f/stops

Centerfilter E67/86

for Rodenstock

#### Not available in the Phase One bundle. Please contact your Phase One Dealer.



Rodenstock 4,5/28HR Apo-Sironar Digital lens with copal 0 shutter, lensplate and helical focusing mount. Image circle of lens at f/8: 70mm

Schneider 4,5/90

N Apo-Digitar lens

with copal 0 shutter,

lensplate and helical focusing mount.

f/11: 90mm



Rodenstock 4,5/55 Apo-Sironar Digital lens with copal 0 shutter, lensplate and helical focusing mount. Image circle of lens at f/11: 125mm





Schneider 5,6/47XL mm Apo-Digitar lens with copal 0 shutter, lensplat and helical focusing mount. Image circle of lens at

f/11: 113mm





#### Additional Lens options

Many photographers have already invested in lenses that are best for their technical camera workflow. Existing lenses can be retrofitted to lensplates for the Cambo Wide DS. Cambo can supply a wider range of lenses from Schneider and Rodenstock upon request. For details contact your Phase One dealer.

#### Focus and composition

With the instant preview of the Phase One P 45+ and P 25+ backs, set up of the capture is easy to confirm. For general set-up, the optical finder provides a simple solution. Unique finder masks are matched to lens focal length. The mask makes the optical viewfinder relevant to the lens used for the capture.

For the traditional approach, both a ground glass focusing screen and a viewfinder hood are available. These are quick and easy to mount providing as much versatility as possible.


#### Not available in the Phase One bundle. Please contact your Phase One dealer.



optical viewfinder



ground glass assembly



viewfinder masks



magnifying viewer (for use with ground glass assembly)

12 13 Part Nº: 90070302 Part Nº: 90070302 PHASE ONE CAMBO

#### **Part Numbers**

Please note that the Cambo bundles must include a P 25+ or P 45+ order.

BUNDLE SYSTEMS<sup>1</sup> (Phase One Bundle systems available with 24mm or 35mm lens options only)

Cambo<sup>2</sup> WDS w. 24mm Schneider XL Lens

Cambo<sup>2</sup> WDS w. 35mm Schneider XL Lens

<sup>1</sup> All systems include a new and improved Kapture Group One shot release cable

DIGITAL BACK ADAPTOR - All systems are available with Hasselblad V, Hasselblad H, Mamiya 645 or Contax 645 digital back adaptor. Please include the below order number in the purchase.

Camera type	н	V	М	С
Cambo WDS w. 24mm Schneider	7 0635 001	7 0636 001	7 0637 001	7 0638 001
Cambo WDS w. 35mm Schneider	7 0639 001	7 0640 001	7 0641 001	7 0642 001

#### SCHNEIDER KREUZNACH AND RODENSTOCK CENTER FILTER – Schneider Kreutznach and Rodenstock Center filters are available

as optional accessory at an attractive price:

Part Number	Filter
50200615	Schneider Kreuznach 35mm Centerfilter IIf
50200618	Schneider Kreuznach 24mm Centerfilter IId
50200617	Rodenstock 35mm Centerfilter E67/86

All prices are subject to change without notice.



<sup>&</sup>lt;sup>2</sup> Cambo system is without viewfinder

#### Phase One A/S

Roskildevej 39 DK-2000 Frederiksberg Denmark

Tel: +45 36 46 01 11 Fax: +45 36 46 02 22 email: info@phaseone.dk

#### Phase One U.S.

200 Broadhollow Rd., Suite 312

Melville, NY 11747 Tel: +1 (631) 547-8900 Fax: +1 (631) 547 9898 email: info@phaseone.com

#### **Phase One Germany**

Oskar-Jäger-Str. 160 50825 Köln Germany

Tel: +49 (0) 221 54 02 26 - 0 Fax: +49 (0) 221 45 02 26 - 22 email: info@phaseone.de

#### Phase One Asia

1177 Nong, No. 16 - 1802 Yang Shu Pu Lu Shanghai, 200082 China

Tel: +86 215 521 7746 Fax: +86 215 521 7747 email: lzm@phaseone.com

#### www.phaseone.com

Phase One is a registered trademark of Phase One A/S. All other brand or product names are trademarks or registered trademarks of their respective holders. ©2007 Phase One A/S.

All rights reserved. September 2007.

Part Nº: 90070302

#### Cambo Fotografische Industrie BV

Haatlanderdijk 45 / PO Box 200 NL-8260 AE Kampen The Netherlands Tel: +31 (0) 38 3314644

Tel: +31 (0) 38 3314644 Fax: +31 (0) 38 3315110 email: info@cambo.com